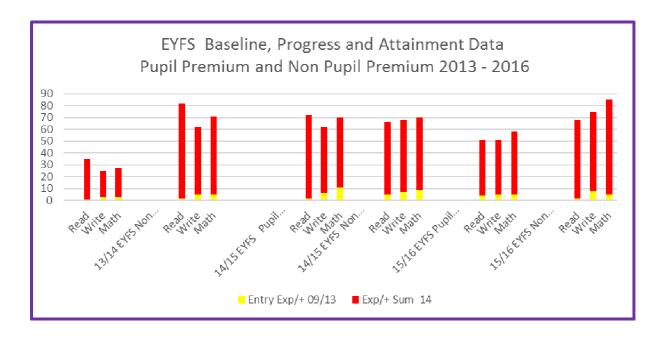


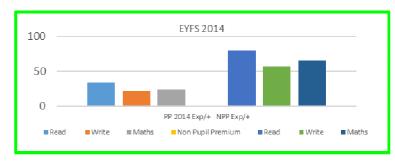
| 13/14 EYFS Pupil Premium | Entry Exp/+ 09/13 | Exp/+ Sum 14 | Progress 13/14 6 Steps/+ | Progress 13/14 8 Steps/+ |
|---------------------------------|----------------------|----------------|-----------------------------|-----------------------------|
| Read | 1 | 34 | 65 | 43 |
| Write | 3 | 22 | 65 | 46 |
| Math | 3 | 24 | 66 | 51 |
| 13/14 EYFS Non Pupil Premium | Entry Exp/+ 09/13 | Exp/+ Sum 14 | Progress 13/14 6 Steps/+ | Progress 13/14 8 Steps/+ |
| Read | 2 | 80 | 88 | 70 |
| Write | 5 | 57 | 88 | 71 |
| Math | 5 | 66 | 88 | 80 |
| 14/15 EYFS Pupil Premium | Entry Exp/+ 09/14 | Exp/+ Sum 15 | Progress 14/15 6 Steps/+ | Progress 14/15 8 Steps/+ |
| Read | 2 | 70 | 92 | 83 |
| Write | 6 | 56 | 82 | 62 |
| Math | 11 | 59 | 86 | 70 |
| 14/15 EYFS Non Pupil Premium | Entry Exp/+ 09/14 | Exp/+ Sum 15 | Progress 14/15 6 Steps/+ | Progress 14/15 8 Steps/+ |
| Read | 5 | 61 | 84 | 66 |
| Write | 7 | 61 | 86 | 57 |
| Math | 9 | 61 | 79 | 55 |
| 15/16 EYFS Pupil Premium | Entry % Sept 15 | Exp/+ Sum 1 16 | Progress 15/16 6 Steps/+ | Progress 15/16 8 Steps/+ |
| Read | 4 | 47 | 91 | 80 |
| Write | 5 | 46 | 96 | 71 |
| Math | 5 | 53 | 96 | 84 |
| 15/16 EYFS Non Pupil Premium | Entry % Sept 15 | Exp/+ Sum 1 16 | Progress 15/16 6 Steps/+ | Progress 15/16 8 Steps/+ |
| Read | 2 | 66 | 89 | 80 |
| Write | 8 | 67 | 92 | 77 |
| Math | 5 | 80 | 95 | 86 |



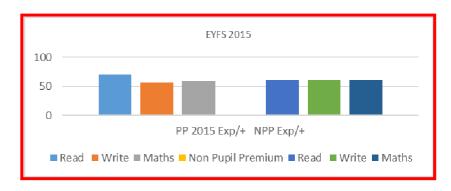


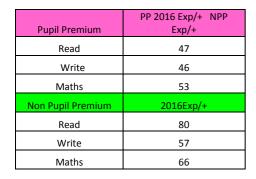
EYFS 3 Year Trend 2013 2016

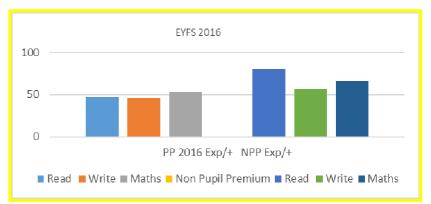
| Pupil Premium | PP 2014 Exp/+ NPP Exp/+ | PP 2015 Exp/+ | 2016 Exp/+ |
|----------------------|----------------------------|------------------|------------|
| Read | 34 | 70 | 47 |
| Write | 22 | 56 | 46 |
| Maths | 24 | 59 | 53 |
| Non Pupil Premium | 2014 Exp/+ | 2015 Exp/+ | 2016Exp/+ |
| Read | 80 | 61 | 80 |
| Write | 57 | 61 | 57 |
| Maths | 66 | 61 | 66 |



| Pupil Premium | PP 2015 Exp/+ NPP Exp/+ |
|-------------------|----------------------------|
| Read | 70 |
| Write | 56 |
| Maths | 59 |
| Non Pupil Premium | 2015 Exp/+ |
| Read | 61 |
| Write | 61 |
| Maths | 61 |

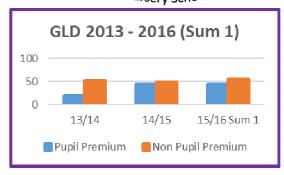




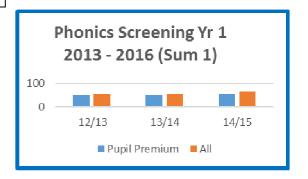




| GLD 2013 - 2016 (Sum 1) | 13/14 | 14/1 5 | 15/1 6 Sum 1 | Nat 14 | |
|---|-------|-----------|-----------------------|------------|-----------|
| Pupil Premium | 19 | 44 | 44 | 45 | |
| Non Pupil Premium | 52 | 49 | 55 | 64 | |
| | | | | | |
| | | | | 15/1 6 | |
| Phonics Screening Yr 1 2013 - 2016 (Sum 1) | 12/13 | 13/1 4 | 14/1 5 | (Targ) | Nat 15 |
| Pupil Premium | 51 | 51 | 57 | 77 | 66 |
| All | 55 | 56 | 67 | 77 | 77 |

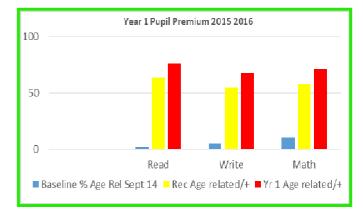


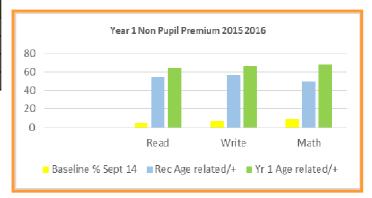
| Phonics Screening Yr 2 2013 - 2016 (Sum 1) | 14/15 | 15/16 (Targ) | Nat 15 |
|---|-------|-----------------|--------|
| Pupil Premium | 57 | 82 | 71 |
| All | 77 | 82 | 84 |



| Summer 1 | | Pupil | Pupil |
|--------------------------|----------------------------------|----------------------|-----------------------|
| Year 1 2016 | Pupil Premium | Premium | Premium |
| Subject Pupil Premium | Baseline % Age Rel Sept 14 | Rec Age related/+ | Yr 1 Age related/+ |
| Read | 2 | 64 | 76 |
| Write | 6 | 55 | 68 |
| Math | 11 | 58 | 71 |

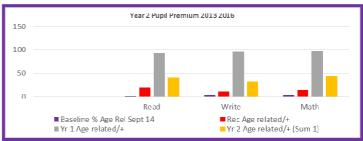
| Summer 1 | Non Pupil | Non Pupil | Non Pupil |
|---------------------------------|-----------------------|-------------------|--------------------|
| Year 1 2016 | Premium | Premium | Premium |
| Subject Non Pupil Premium | Baseline % Sept 14 | Rec Age related/+ | Yr 1 Age related/+ |
| | | | |
| Read | 5 | 55 | 64 |
| Write | 7 | 57 | 66 |
| Math | 9 | 50 | 68 |

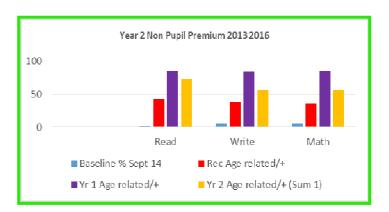






| Summer | | | | |
|---------------------------|-----------------------------|---------------------------------|-----------------------------------|------------------------------------|
| 1 Year 2 | Pupil | Pupil | Pupil | Pupil |
| 2016 | Premium | Premium | Premium | Premium |
| 2016 | | Premium | Premium | |
| | Baseline % | | | Yr 2 Age |
| Subject | Age Rel | Rec Age | Yr 1 Age | related/+ |
| PP | Sept 14 | related/+ | related/+ | (Sum 1) |
| | | | | |
| Read | 1 | 19 | 93 | 40 |
| Write | 3 | 10 | 96 | 32 |
| Math | 3 | 13 | 97 | 43 |
| | | | | |
| Summer | | Non | Non | |
| | | | | |
| 1 Year 2 | Non Pupil | Pupil | Pupil | Non Pupil |
| 1 Year 2 2016 | Non Pupil Premium | | | Non Pupil Premium |
| | · · | Pupil | Pupil | |
| | · · | Pupil | Pupil | Premium |
| 2016 | Premium | Pupil Premium | Pupil Premium | Premium Yr 2 Age |
| 2016 Subject | Premium Baseline % | Pupil Premium Rec Age | Pupil Premium Yr 1 Age | Premium Yr 2 Age related/+ |
| 2016 Subject | Premium Baseline % | Pupil Premium Rec Age | Pupil Premium Yr 1 Age | Premium Yr 2 Age related/+ |
| 2016 Subject Non PP | Premium Baseline % Sept 14 | Pupil Premium Rec Age related/+ | Pupil Premium Yr 1 Age related/+ | Premium Yr 2 Age related/+ (Sum 1) |





Assessment Level Summary Y3, Y4, Y5 - All Pupils (507 pupils)

15 June 2016 Sum2 2015-16

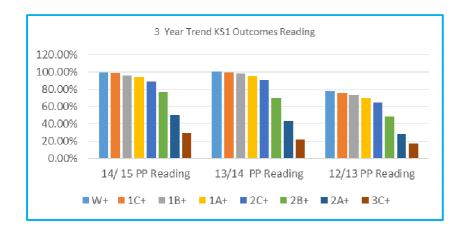
| (iralin' 3 | No Assessment+ | W+ | 1C+ | 1B+ | 1A+ | 2C+ | 2B+ | 2A+ | 3C+ |
|------------------------------|-------------------|--------|--------|--------|-------|-------|-------|-------|-------|
| Speaking and Listening | 100.0% | 99.1% | 99.1% | 98.3% | 92.3% | 88.0% | 81.2% | 34.2% | 23.1% |
| Reading | 100.0% | 99.1% | 98.3% | 95.7% | 94.0% | 88.9% | 76.1% | 49.6% | 29.1% |
| Writing | 100.0% | 99.1% | 95.7% | 95.7% | 92.3% | 82.9% | 63.2% | 33.3% | 18.8% |
| Maths | 100.0% | 99.1% | 98.3% | 97.4% | 95.7% | 92.3% | 75.2% | 49.6% | 28.2% |
| Science | 100.0% | 100.0% | 100.0% | 100.0% | 92.3% | 90.6% | 87.2% | 33.3% | 25.6% |

| Year Group: 4 (121 pupils) | No Assessment+ | W+ | 1C+ | 1B+ | 1A+ | 2C+ | 2B+ | 2A+ | 3C+ |
|----------------------------------|-------------------|--------|-------|-------|-------|-------|-------|-------|-------|
| Speaking and Listening | 100.0% | 99.2% | 97.5% | 96.7% | 95.0% | 92.6% | 71.1% | 38.0% | 21.5% |
| Reading | 100.0% | 100.0% | 99.2% | 97.5% | 95.0% | 90.1% | 69.4% | 43.0% | 21.5% |
| Writing | 100.0% | 100.0% | 99.2% | 96.7% | 93.4% | 81.8% | 62.8% | 31.4% | 9.1% |
| Maths | 100.0% | 100.0% | 99.2% | 99.2% | 99.2% | 95.9% | 77.7% | 43.0% | 15.7% |
| Science | 100.0% | 99.2% | 98.3% | 98.3% | 97.5% | 95.0% | 81.0% | 33.1% | 21.5% |



| Year Group: 5 (145 pupils) | No Assessment+ | W+ | 1C+ | 1B+ | 1A+ | 2C+ | 2B+ | 2A+ | 3C+ |
|-------------------------------|-------------------|-------|-------|-------|-------|-------|-------|-------|-------|
| Speaking and Listening | 100.0% | 77.9% | 77.2% | 75.2% | 73.1% | 67.6% | 46.9% | 26.2% | 12.4% |
| Reading | 100.0% | 77.9% | 75.9% | 73.1% | 69.7% | 64.8% | 48.3% | 28.3% | 17.2% |
| Writing | 100.0% | 77.9% | 73.8% | 72.4% | 66.9% | 61.4% | 41.4% | 16.6% | 1.4% |
| Maths | 100.0% | 77.9% | 75.9% | 74.5% | 73.8% | 70.3% | 51.0% | 27.6% | 17.2% |
| Science | 100.0% | 77.9% | 75.9% | 75.2% | 73.8% | 64.8% | 49.0% | 27.6% | 12.4% |

| PP Reading KS1 3 Year Trend | W+ | 1C+ | 1B+ | 1A+ | 2C+ | 2B+ | 2A+ | 3C+ |
|--------------------------------|--------|-------|-------|-------|-------|-------|-------|-------|
| 14/ 15 ALL Reading | 99.1% | 98.3% | 95.7% | 94.0% | 88.9% | 76.1% | 49.6% | 29.1% |
| 13/14 ALL Reading | 100.0% | 99.2% | 97.5% | 95.0% | 90.1% | 69.4% | 43.0% | 21.5% |
| 12/13 ALL Reading | 77.9% | 75.9% | 73.1% | 69.7% | 64.8% | 48.3% | 28.3% | 17.2% |

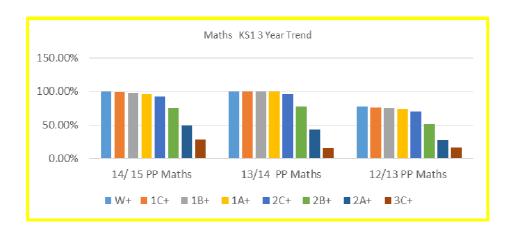


| ALL Writing KS1 3 Year Trend | W+ | 1C+ | 1B+ | 1A+ | 2C+ | 2B+ | 2A+ | 3C+ |
|---------------------------------|--------|-------|-------|-------|-------|-------|-------|-------|
| 14/ 15 ALL Writing | 99.1% | 95.7% | 95.7% | 92.3% | 82.9% | 63.2% | 33.3% | 18.8% |
| 13/14 ALL Writing | 100.0% | 99.2% | 96.7% | 93.4% | 81.8% | 62.8% | 31.4% | 9.1% |
| 12/13 ALL Writing | 77.9% | 73.8% | 72.4% | 66.9% | 61.4% | 41.4% | 16.6% | 1.4% |

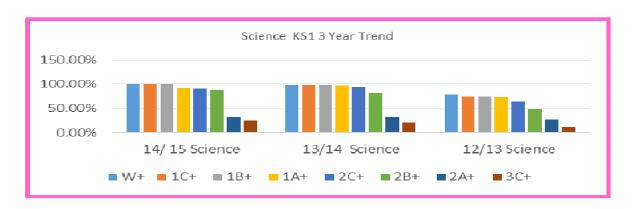




| ALL Maths KS1 3 Year Trend | W+ | 1C+ | 1B+ | 1A+ | 2C+ | 2B+ | 2A+ | 3C+ |
|----------------------------|--------|-------|-------|-------|-------|-------|-------|-------|
| 14/ 15 ALL Maths | 99.1% | 98.3% | 97.4% | 95.7% | 92.3% | 75.2% | 49.6% | 28.2% |
| 13/14 ALL Maths | 100.0% | 99.2% | 99.2% | 99.2% | 95.9% | 77.7% | 43.0% | 15.7% |
| 12/13 ALL Maths | 77.9% | 75.9% | 74.5% | 73.8% | 70.3% | 51.0% | 27.6% | 17.2% |



| ALL Science KS1 3 Year Trend | W+ | 1C+ | 1B+ | 1A+ | 2C+ | 2B+ | 2A+ | 3C+ |
|---------------------------------|--------|--------|--------|-------|-------|-------|-------|-------|
| 14/ 15 ALL Science | 100.0% | 100.0% | 100.0% | 92.3% | 90.6% | 87.2% | 33.3% | 25.6% |
| 13/14 ALL Science | 99.2% | 98.3% | 98.3% | 97.5% | 95.0% | 81.0% | 33.1% | 21.5% |
| 12/13 ALL Science | 77.9% | 75.9% | 75.2% | 73.8% | 64.8% | 49.0% | 27.6% | 12.4% |



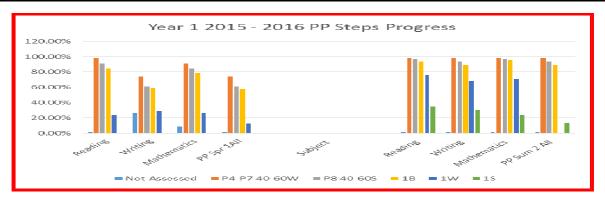


Steps Attainment Summary Y1 - Pupil Premium (66 pupils) 19 June 2016

| Year 1 (66 pupils) | | Number of Pupils (%) assessed in each B/W/S or above as at Year 1 Spring 1 | | | | | | | | | |
|--------------------|-----------------|--|---------------|---------------|---------------|----|----|--|--|--|--|
| Subject | Not Assessed | P4-P7 40-60W | P8 40-60S | 1B | 1W | 18 | 2B | | | | |
| Reading | 1 (1.5%) | 65 (98.5%) | 60 (90.9%) | 56 (84.8%) | 16 (24.2%) | | | | | | |
| Writing | 17 (25.8%) | 49 (74.2%) | 40 (60.6%) | 39 (59.1%) | 19 (28.8%) | | | | | | |
| Mathematics | 6 (9.1%) | 60 (90.9%) | 56 (84.8%) | 52 (78.8%) | 17 (25.8%) | | | | | | |
| All | 1 (1.5%) | 49 (74.2%) | 40 (60.6%) | 38 (57.6%) | 8 (12.1%) | | | | | | |

Steps Attainment Summary Y1 - Pupil Premium (66 pupils) 19 June 2016

| PP Year 1 (66 pupils) | | Number of Pupils (%) assessed in each B/W/S or above as at Year 1 Summer 2 | | | | | | | | | |
|-----------------------|-----------------|--|---------------|---------------|---------------|---------------|----|--|--|--|--|
| Subject | Not Assessed | P4-P7 40-60W | P8 40-60S | 1B | 1W | 1S | 2B | | | | |
| Reading | 1 (1.5%) | 65 (98.5%) | 64 (97.0%) | 62 (93.9%) | 50 (75.8%) | 23 (34.8%) | | | | | |
| Writing | 1 (1.5%) | 65 (98.5%) | 62 (93.9%) | 59 (89.4%) | 45 (68.2%) | 20 (30.3%) | | | | | |
| Mathematics | 1 (1.5%) | 65 (98.5%) | 64 (97.0%) | 63 (95.5%) | 47 (71.2%) | 16 (24.2%) | | | | | |
| All | 1 (1.5%) | 65 (98.5%) | 62 (93.9%) | 59 (89.4%) | 45 (68.2%) | 9 (13.6%) | | | | | |



Steps Attainment Summary Y1 - Not Pupil Premium (56 pupils) 19 June 2016

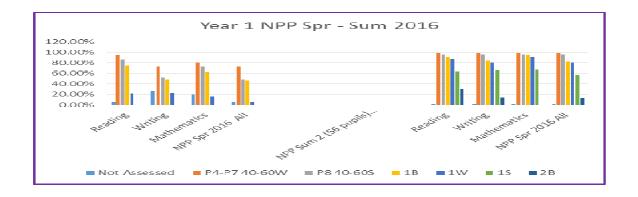
| NPP Year 1 (56 pupils) | Number of Pupils (%) assessed in each B/W/S or above as at Year 1 Spring 1 | | | | | | | | | | |
|------------------------|--|-----------------|---------------|---------------|---------------|----|----|--|--|--|--|
| Subject | Not Assessed | P4-P7 40-60W | P8 40-60S | 1B | 1W | 1S | 2B | | | | |
| Reading | 3 (5.4%) | 53 (94.6%) | 48 (85.7%) | 42 (75.0%) | 12 (21.4%) | | | | | | |
| Writing | 15 (26.8%) | 41 (73.2%) | 29 (51.8%) | 27 (48.2%) | 13 (23.2%) | | | | | | |
| Mathematics | 11 (19.6%) | 45 (80.4%) | 41 (73.2%) | 35 (62.5%) | 9 (16.1%) | | | | | | |



| All | 3 | 41 | 27 | 26 | 3 | Nursery School |
|-----|--------|---------|---------|---------|--------|------------------|
| All | (5.4%) | (73.2%) | (48.2%) | (46.4%) | (5.4%) | raisery scillos. |

Steps Attainment Summary Y1 - Not Pupil Premium (56 pupils) 19 June 2016

| NPP Year 1 (56 pupils) | | Number of Pupils (%) assessed in each B/W/S or above as at Year 1 Summer 2 | | | | | | | | | |
|------------------------|-----------------|--|-----------------|---------------|---------------|---------------|---------------|--|--|--|--|
| Subject | Not Assessed | P1-P3 | P4-P7 40-60W | P8 40-60S | 1B | 1W | 1S | | | | |
| Reading | 1 | 55 | 54 | 51 | 49 | 36 | 17 | | | | |
| | (1.8%) | (98.2%) | (96.4%) | (91.1%) | (87.5%) | (64.3%) | (30.4%) | | | | |
| Writing | 1 | 55 | 54 | 47 | 45 | 37 | 8 | | | | |
| | (1.8%) | (98.2%) | (96.4%) | (83.9%) | (80.4%) | (66.1%) | (14.3%) | | | | |
| Mathematics | 1 (1.8%) | 55 (98.2%) | 54 (96.4%) | 53 (94.6%) | 51 (91.1%) | 38 (67.9%) | 14 (25.0%) | | | | |
| All | 1 | 55 | 54 | 46 | 45 | 32 | 7 | | | | |
| | (1.8%) | (98.2%) | (96.4%) | (82.1%) | (80.4%) | (57.1%) | (12.5%) | | | | |



End of Key Stage 1 Outcomes Y2 - Pupil Premium (68 pupils) 19 June 2016

| Y2 (68 pupils) | | | Teache | | Test Scaled Scores | | | | | | |
|----------------|----------------|-------|-------------|------------|--------------------|----------|------------------|---------------|------|------|---------|
| Subject | Other | Below | Foundations | Towards | At | Greater | At or Greater | Other | <100 | 100+ | Average |
| Reading | 4 (5.9%)* | | | 40 (58.8%) | 19 (27.9%) | 5 (7.4%) | 24 (35.3%) | 68 (100%)* | | | - |
| Writing | 1 (1.5%)* | | | 58 (85.3%) | 9 (13.2%) | | 9 (13.2%) | 68 (100%)* | | | - |
| Mathematics | 9 (13.2%)* | | | 38 (55.9%) | 21 (30.9%) | | 21 (30.9%) | 68 (100%)* | | | - |
| Science | 29 (42.6%)* | | | | 39 (57.4%) | | 39 (57.4%) | | | | - |



End of Key Stage 1 Outcomes Y2 - Not Pupil Premium (56 pupils)

19 June 2016

| Y2 (56 pupils) | | | Teache | <mark>r Assessm</mark> e | ent | | | Te | est Scaled Scores | | | |
|--|----------------|-------|-------------|--------------------------|---------------|-----------|------------------|---------------|-------------------|------|---------|--|
| Subject | Other | Below | Foundations | Towards | At | Greater | At or Greater | Other | <100 | 100+ | Average | |
| Reading | 2 (3.6%)* | | | 15 (26.8%) | 32 (57.1%) | 7 (12.5%) | 39 (69.6%) | 56 (100%)* | | | - | |
| Writing | 2 (3.6%)* | | 2 (3.6%) | 35 (62.5%) | 17 (30.4%) | | 17 (30.4%) | 56 (100%)* | | | - | |
| Mathematics | 7 (12.5%)* | | | 20 (35.7%) | 28 (50.0%) | 1 (1.8%) | 29 (51.8%) | 56 (100%)* | | | - | |
| Science | 18 (32.1%)* | | | | 38 (67.9%) | | 38 (67.9%) | | | | - | |
| Below - Includes any P Scale assessments. Other - Includes any assessment codes such as A (absent) and Has Not Met for Science. in Other indicates missing data or, for tests, that the scaled score conversion has not yet been released. | | | | | | | | | | | | |